


Lace Lozenges 6





This picture of Lace Lozenges 6 provided by Elaine Joann Lyons

Multiple of 18 stitches plus 11 stitches

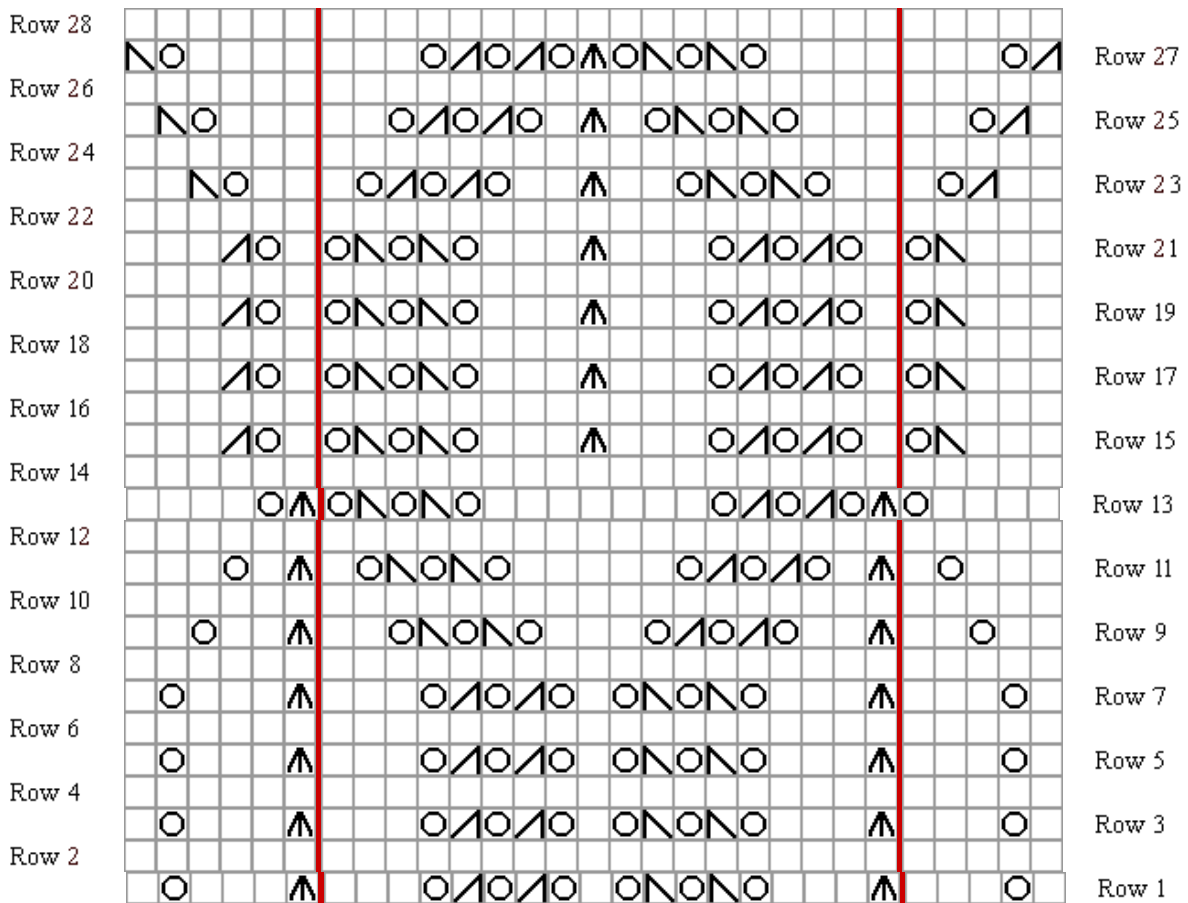
Row Number	Begin Row	Repeat		End Row
Row: 1 - (Right side)	k1, yo, k3 *	sl 1-k2-tog-pssso, k3, (yo, ssk) twice, yo, k1, (yo, k2-tog) twice, yo, k3	repeat from *	ending sl 1-k2-tog-pssso, k3, yo, k1
Row: 2 -	*	purl	repeat from *	
Row: 3 -	k1, yo, k3 *	sl 1-k2-tog-pssso, k3, (yo, ssk) twice, yo, k1, (yo, k2-tog) twice, yo, k3	repeat from *	ending sl 1-k2-tog-pssso, k3, yo, k1
Row: 4 -	*	purl	repeat from *	
Row: 5 -	k1, yo, k3 *	sl 1-k2-tog-pssso, k3, (yo, ssk) twice, yo, k1, (yo, k2-tog) twice, yo, k3	repeat from *	ending sl 1-k2-tog-pssso, k3, yo, k1
Row: 6 -	*	purl	repeat from *	
Row: 7 -	k1, yo, k3 *	sl 1-k2-tog-pssso, k3, (yo, ssk) twice, yo, k1, (yo, k2-tog) twice, yo, k3	repeat from *	ending sl 1-k2-tog-pssso, k3, yo, k1
Row: 8 -	*	purl	repeat from *	
Row: 9 -	k2, yo, k2 *	sl 1-k2-tog-pssso, k2, (yo, k2-tog) twice, yo, k3 (yo, ssk) twice, yo, k2	repeat from *	ending sl 1-k2-tog-pssso, k2, yo, k2

Row: 10 -	*	purl	repeat from *	
Row: 11 -	k3, yo, k1, *	sl 1-k2-tog-pssso, k1, (yo, k2-tog) twice, yo, k5, (yo, ssk) twice, yo, k1	repeat from *	ending sl 1-k2-tog-pssso, k1, yo, k3
Row: 12 -	*	purl	repeat from *	
Row: 13 -	k4, yo *	sl 1-k2-tog-pssso, (yo, k2-tog) twice, yo, k7, (yo, ssk) twice, yo	repeat from *	ending sl 1-k2-tog-pssso, yo, k4
Row: 14 -	*	purl	repeat from *	
Row: 15 -	k3, ssk, yo *	k1, (yo, k2-tog) twice, yo, k3, sl 1-k2-tog-pssso, k3, (yo, ssk) twice, yo	repeat from *	ending k1, yo, k2-tog, k3
Row: 16 -	*	purl	repeat from *	
Row: 17 -	k3, ssk, yo *	k1, (yo, k2-tog) twice, yo, k3, sl 1-k2-tog-pssso, k3, (yo, ssk) twice, yo	repeat from *	ending k1, yo, k2-tog, k3
Row: 18 -	*	purl	repeat from *	
Row: 19 -	k3, ssk, yo *	k1, (yo, k2-tog) twice, yo, k3, sl 1-k2-tog-pssso, k3, (yo, ssk) twice, yo	repeat from *	ending k1, yo, k2-tog, k3
Row: 20 -	*	purl	repeat from *	
Row: 21 -	k3, ssk, yo *	k1, (yo, k2-tog) twice, yo, k3, sl 1-k2-tog-pssso, k3, (yo, ssk) twice, yo	repeat from *	ending k1, yo, k2-tog, k3
Row: 22 -	*	purl	repeat from *	
Row: 23 -	k2, k2-tog, yo, k1 *	k2, (yo, ssk) twice, yo, k2, sl 1-k2-tog-pssso, k2, (yo, k2-tog) twice, yo, k1	repeat from *	ending k2, yo, ssk, k2
Row: 24 -	*	purl	repeat from *	
Row: 25 -	k1, k2-tog, yo, k2 *	k3, (yo, ssk) twice, yo, k1, sl 1-k2-tog-pssso, k1, (yo, k2-tog) twice, yo, k2	repeat from *	ending k3, yo, ssk, k1
Row: 26 -	*	purl	repeat from *	
Row: 27 -	k2-tog, yo, k3 *	k4, (yo, ssk) twice, yo, sl 1-k2-tog-pssso, (yo, k2-tog) twice, yo, k3	repeat from *	ending k4, yo, ssk
Row: 28 -	*	purl	repeat from *	

Legend for Abbreviations and Notes

slip one stitch, knit 2 together, pass the slipped stitch over the knit 2 together loop	sl 1-k2-tog-pssso	
knit 2 stitches together	k2-tog	

slip, slip, knit	ssk	
yarn over	yo	
Knit on right side rows; purl on wrong side rows.	k or p	



Because knitting is a matter of individual abilities and styles, the information on this site is presented without warranty regarding its accuracy or the outcome of its use.

Copyright © 2018 Display of this page on any website other than www.knittingfool.com or reproduction of this page for distribution without the permission from www.knittingfool.com is a copyright violation.